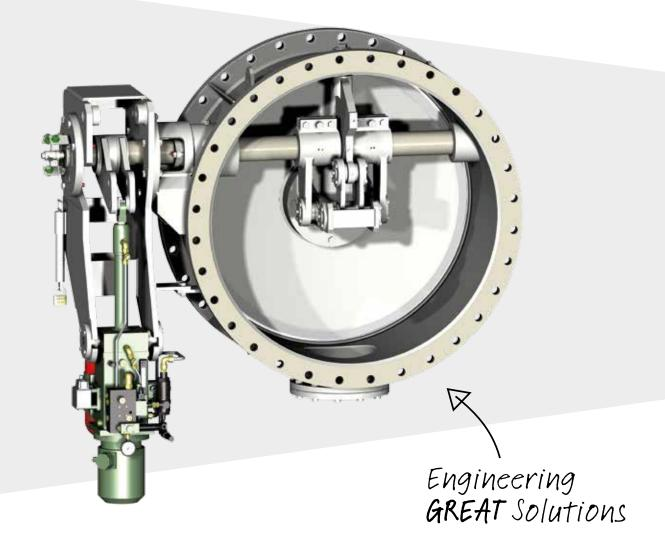


Three Lever Valves



Pure shut-off valve



Three Lever Valves

IMI TH Jansen has over 60 years experience with over 8,000 specialist valves installed worldwide. The Three Lever Valve is a pure shut-off valve for gaseous media, especially when used with high operating frequency. The main fields of application are where gaseous media have to be isolated and the valve is operated under quite low differential pressures (up to approximately 200 mbar) whereas the static pressure can be higher in the opened or closed position. It is used in the iron and steel industry, air separation units, gas-fired power plants, the chemical industry and other plants with similar shut-off requirements for gaseous media.



Three-lever valve with hydraulic cylinder

Key features

The valve disc is centrally suspended transfer the clamping forces at the periphery uniformally onto the seat. The bearings of the turning and articulated points in the valve interior can be completely sealed and filled with temperature and acid-resistant paste (standard at type 440). The actuating shaft is housed in slide bearings in the body including an axial fixation on the actuator side, regreasable from outside.

> Two shaft designs

- Internal shaft (Type 440). The valve shaft is located inside the cross-section of the pipe. This effects a higher pressure drop, but due to the short length of the levers a relative low torque at the shaft is required. Due to the small free crosssection on small nominal diameters not recommended below DN 600 (24").
- External shaft (Type 450). The valve shaft is located outside the crosssection of the pipe. Due to the long levers, the required torques increase significantly, whereas the pressure drop decreases slightly. Nominal diameters from DN 200 (8").

- > Actuation options
 - Worm gear box with hand / chain wheel or electric actuator.
 - Hydraulic / Pneumatic actuators. Cylinders or rotary actuators, including safety function (spring or counter weight) if desired.
 - Electro-hydraulic actuator. Independent actuation system, including safety function by hydraulic accumulator if requested.



Internal shaft

External shaft design



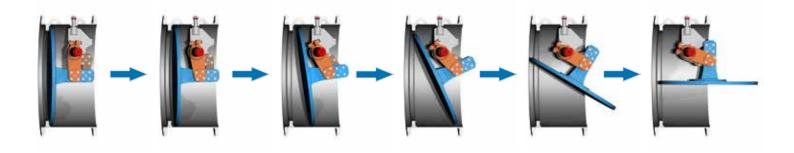
Benefits

- > Choice of shaft location depending upon application
- > Locked grease holes for easy regreasing
- > Maintenance free operation
- > Good performance under high static pressure
- > Choice of actuation
- > Strong reference base for installed valves.

Execution of shaft designs

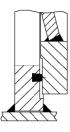
In the closed position the valve disc is pressed tightly against the body seat by the actuator force, possibly supported by the medium pressure. When the valve is opened, the disc is moved parallel first. This avoids frictional wear of the seats

- > Execution with internal shaft-type 440. A turning motion of approx. 70° at the actuation shaft effects a tilting motion of 90° of the valve disc
- > Execution with external shaft Type 450. Only a turning motion of approx. 42° is necessary for a 90°- movement of the valve disc.



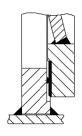
Seal types

Depending on the flow medium and temperature there are different sealing types available.



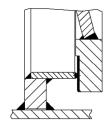


Encased special tissue fibre, temperature up to approx. 300 °C

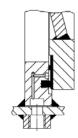


Type V

Advanced Morton edge for dust loaded fluids, temperature up to approx. 500 °C

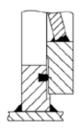


Type II Elastomer sealing (e.g. CR, FKM/FPM, VMQ), temperature up to approx. 200 °C



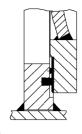
Type VI

Double sealing with chamber for sealing agent or suction arrangement, temperature up to approx. 200 °C



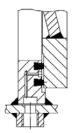
Type III

Hardfaced Morton edge and disc sealing surface, temperature up to approx. 500 °C



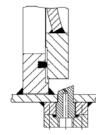
Type VII

Double sealing with chamber for sealing agent or suction arrangement, temperature up to approx. 300 °C



Type IV

Double sealing comprising Morton edge with soft sealing, temperature up to approx. 300 °C



Type VIII

Seat with additional purge arrangement for steam or pressurized water

IMI Th Jansen

Th. Jansen-Armaturen GmbH Theodor-Jansen-Str. 9 66386 St. Ingbert - Rohrbach Germany

Tel: +49 6894 593 0 Fax: +49 6894 593 100

IMI Critical Engineering

Lakeside, Solihull Parkway Birmingham Business Park Birmingham B37 7XZ United Kingdom

Tel: +44 (0)121 717 3700 Fax: +44 (0)121 717 3701

www.imi-critical.com

